

census 2021

First release – June 2022

Shropshire's total population




Population Density



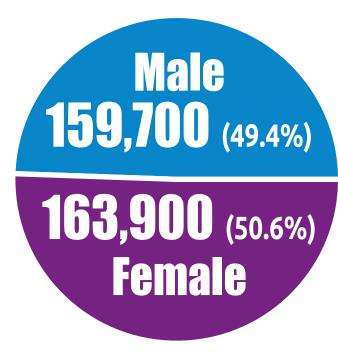


Number of households



Aged 65 and over

Gender split



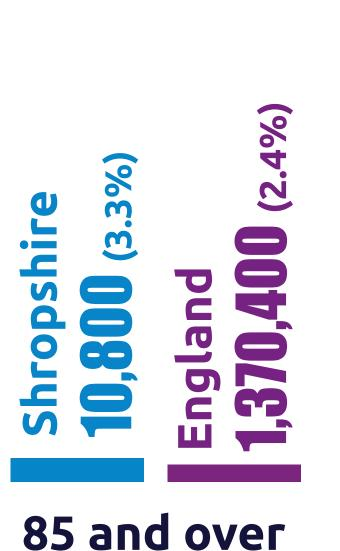
Population by Age



0 - 14 15 - 64







82,000
People aged 65 and over rising from 63.300 in 2011 a 29 5% rise

rising from 63,300 in 2011, a 29.5% rise. Compared to a 20.1% rise in England.

Source: Office for National Statistics, Licensed under the Open Government Licence, crown copyright 2022.