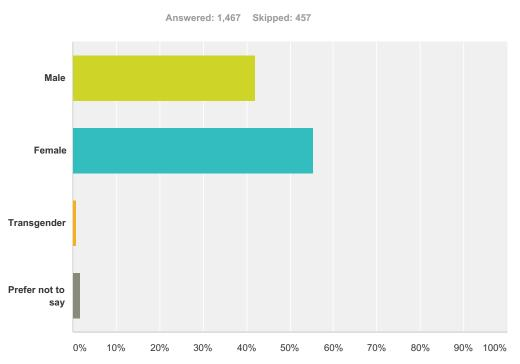
Swimming provision in Shrewsbury

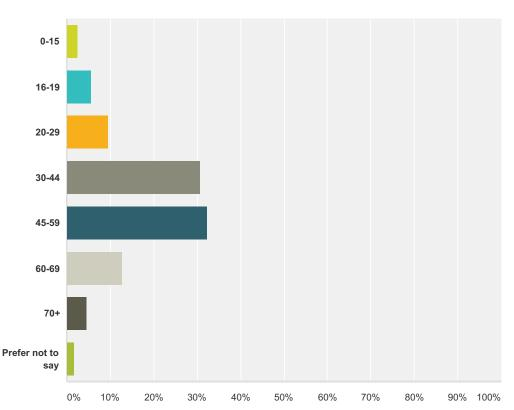


Answer Choices	Responses	
Male	42.06%	617
Female	55.42%	813
Transgender	0.75%	11
Prefer not to say	1.77%	26
Total		1,467

Q12 Are you:

Q14 What is your age group?

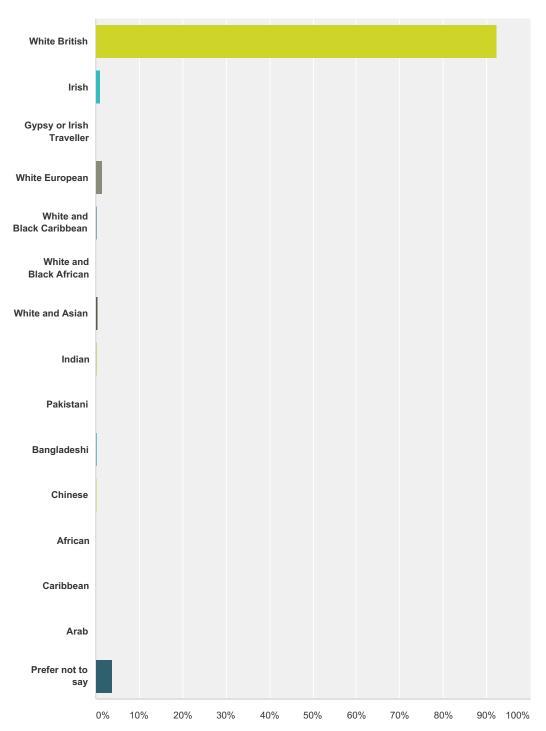
Answered: 1,467 Skipped: 457



Answer Choices	Responses	
0-15	2.52%	37
16-19	5.66%	83
20-29	9.68%	142
30-44	30.67%	450
45-59	32.45%	476
60-69	12.82%	188
70+	4.50%	66
Prefer not to say	1.70%	25
Total		1,467

Q15 What is your ethnicity?

Answered: 1,467 Skipped: 457

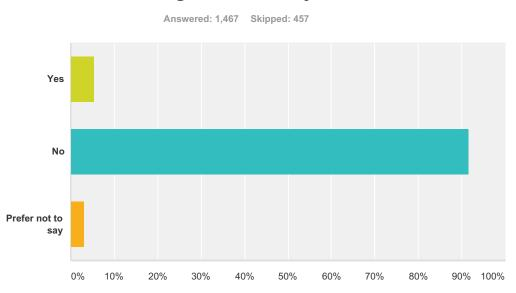


Answer Choices	Responses	
White British	92.23%	1,353
Irish	1.09%	16
Gypsy or Irish Traveller	0.07%	1

Swimming provision in Shrewsbury

White European	1.43%	21
White and Black Caribbean	0.20%	3
White and Black African	0.07%	1
White and Asian	0.41%	6
Indian	0.20%	3
Pakistani	0.07%	1
Bangladeshi	0.20%	3
Chinese	0.14%	2
African	0.00%	0
Caribbean	0.00%	0
Arab	0.07%	1
Prefer not to say	3.82%	56
tal		1,467

Q16 Do you consider yourself to have a long term disability?



Answer Choices	Responses	
Yes	5.39%	79
No	91.55%	1,343
Prefer not to say	3.07%	45
Total		1,467